

PERCEPTION STUDIES: 1.4.2



AQAR: 2023 - 2024



Link to the relevant page on the college website: https://www.mirandahouse.ac.in/iqac/satisfactionsurveys.php

NON-TEACHING STAFF PERCEPTION STUDY

Growth Opportunities

1. Overall environment in college

0 (0%)

0

How do you rate the over-all working environment in the College? Copy 46 responses 20 10 12 (26.1%)

60.9% of the respondents gave the highest ranking for the overall environment in the college, 5. Most of the respondents perceive the ranking above 4.

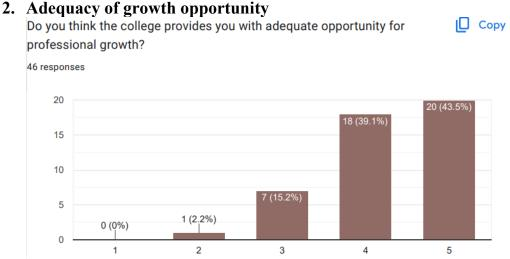
3

4

5

0 (0%)

2



More than 80% of the respondents have given the ranking above 4 out of 5 for the adequacy of growth opportunity for professional growth provided by college.

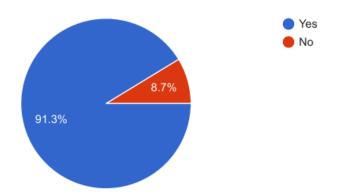
प्राचार्या/Principal मिरांडा हाजम्स/Miranda House दिल्ली विश्वविद्यालय/University of Delhi दिल्ली/Delhi-110 007



3. Skill enhancement course

Does the College organises skill enhancement courses for its support staff?

46 responses

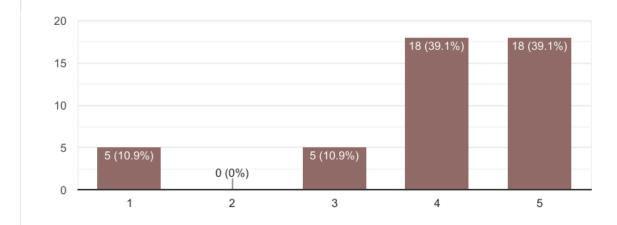


Almost 92% of the non-teaching staff who participated in the survey responded that the college organises skill enhancement courses for staff.

Availability of Infrastructure/facilities

4. IT infrastructure

How do you rate the IT infrastructure in the College?



Almost 80% of the non-teaching staff who participated in the survey responded that the college has better than average IT infrastructure.

प्राचार्या/Principal मिरांडा हाकरूप/Miranda House दिल्ली विश्वविद्यालय/University of Delhi दिल्ली/Delhi-110 007

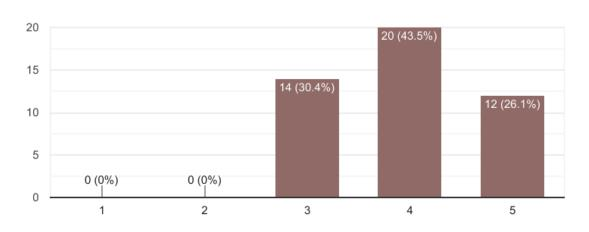


5. Canteen facility

Almost 70% of the non-teaching staff who participated in the survey responded that the college has better than average canteen facilities.

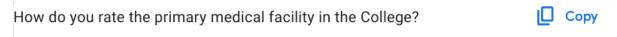
How do you rate the canteen facilities in the College?

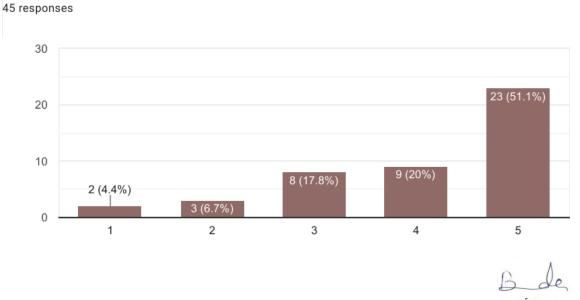
46 responses



6. Primary Medical Facility

Around 70% of the non-teaching staff who participated in the survey responded that the college has better than average medical facilities.





प्राचार्या,/Principal मिरांडा हारूरु/Miranda House दिल्ली बिरवविद्यालय/University of Delhi दिल्ली/Delhi-110 007

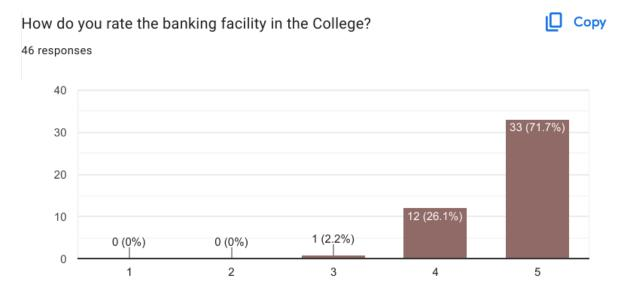
Сору

11



7. Banking Facility

97% of the non-teaching staff who participated in the survey responded that the college has better than average banking facilities.



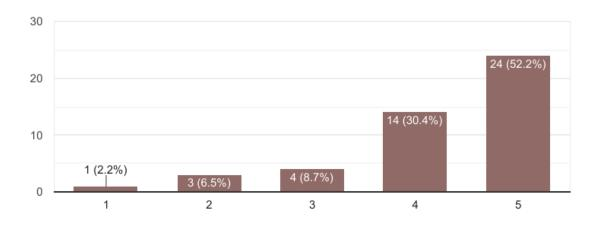
8. Washrooms and Sanitation Facility

Almost 83% of the non-teaching staff who participated in the survey responded that the college has better than average sanitation facilities.

How would you rate the sanitation facilities in College?



46 responses



प्राचार्या/Principal मिरांडा हारूरु/Miranda House दिल्ली बिरवविद्यालय/University of Delhi दिल्ली/Delhi-110 007

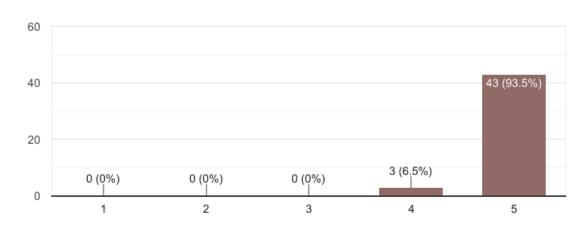


9. Timely disbursal of salary

Almost 93% of the non-teaching staff who participated in the survey responded that the college has disburses the salary on time.

Is the salary disbursal on time?

46 responses

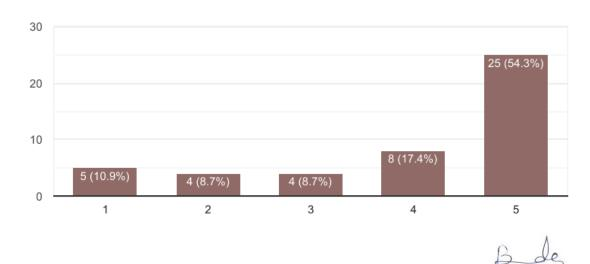


10. Promptness in processing of allowance requests

Almost 71% of the non-teaching staff who participated in the survey responded that the college has disburses the allowances without great delay.

How do you rate the promptness at which requests for allowances including medical, LTC etc are processed?

46 responses



प्राचार्या/Principal मिरांडा हाकरू/Miranda House दिल्ली बिरवविद्यालय/University of Delhi दिल्ली/Delhi-110 007

О Сору

Copy